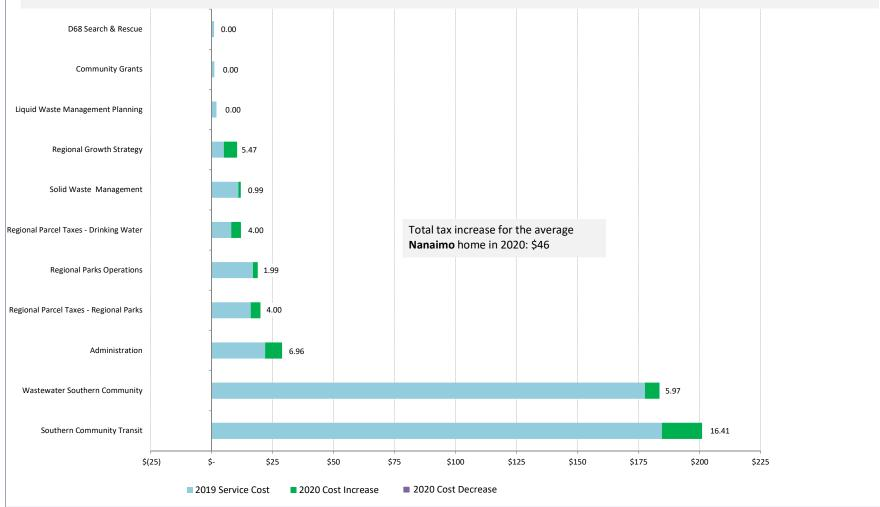
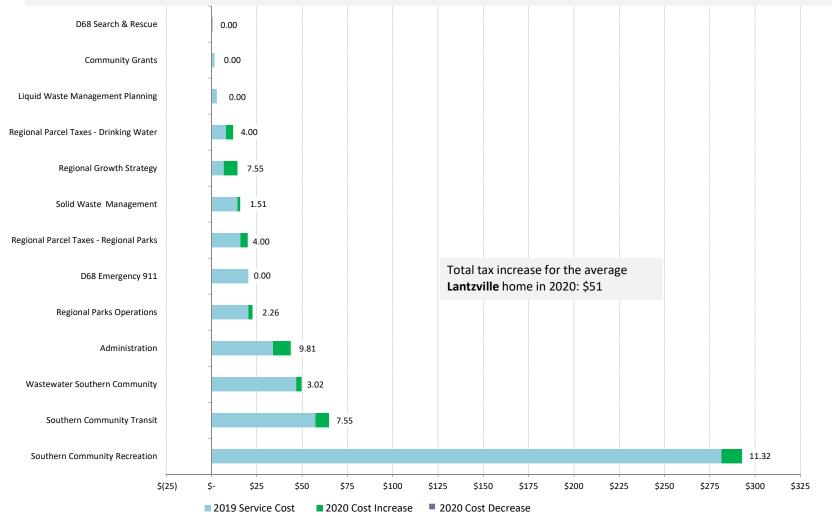
REGIONAL DISTRICT OF NANAIMO SERVICES City of Nanaimo Average Home Tax Change

2020 Total Cost for the average Nanaimo Home (\$497,409) = \$491



REGIONAL DISTRICT OF NANAIMO SERVICES District of Lantzville Average Home Tax Change

2020 Total Cost for the average Lantzville Home (\$754,605) = \$562

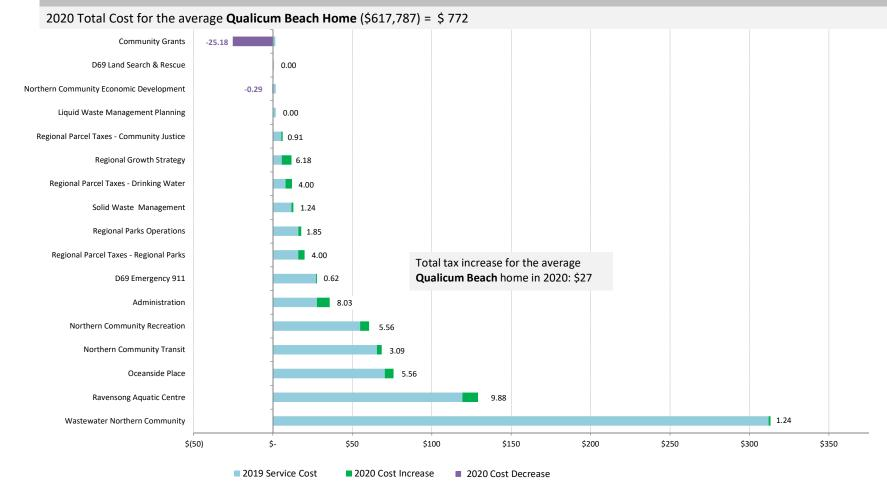


REGIONAL DISTRICT OF NANAIMO SERVICES City of Parksville Average Home Tax Change

2020 Total Cost for the average **Parksville Home** (\$465,644) = \$688 D69 Land Search & Rescue 0.00 Community Grants 0.00 Northern Community Economic Development -0.25 Liquid Waste Management Planning 0.00 0.91 Regional Parcel Taxes - Community Justice Regional Growth Strategy 4.66 Solid Waste Management 0.93 Regional Parcel Taxes - Drinking Water 4.00 **Regional Parks Operations** 1.40 **Regional Parcel Taxes - Regional Parks** 4.00 Total tax increase for the average D69 Emergency 911 0.47 Parksville home in 2020: \$40 Administration 6.05 Northern Community Recreation 4.19 Northern Community Transit 5.59 Oceanside Place 6.05 6.52 Ravensong Aquatic Centre Wastewater Northern Community -4.66 \$(50) \$-\$50 \$100 \$150 \$200 \$250 \$300 \$350

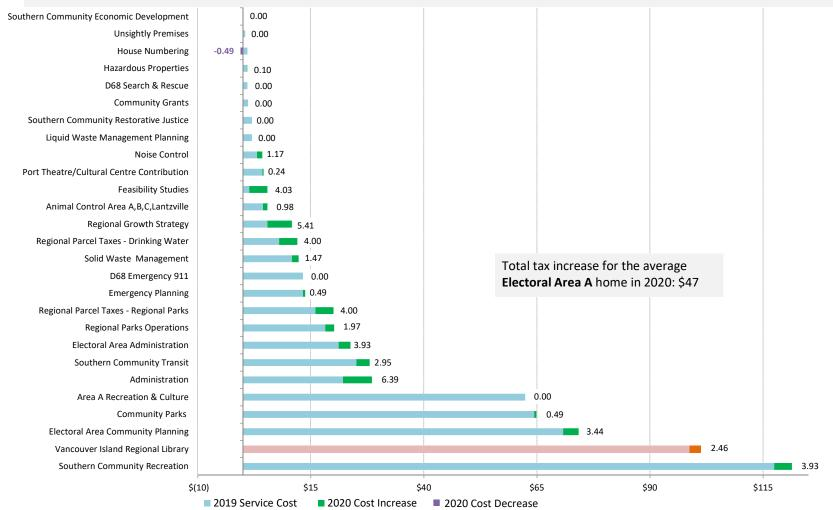
2019 Service Cost 2020 Cost Increase 2020 Cost Decrease

REGIONAL DISTRICT OF NANAIMO SERVICES Town of Qualicum Beach Average Home Tax Change



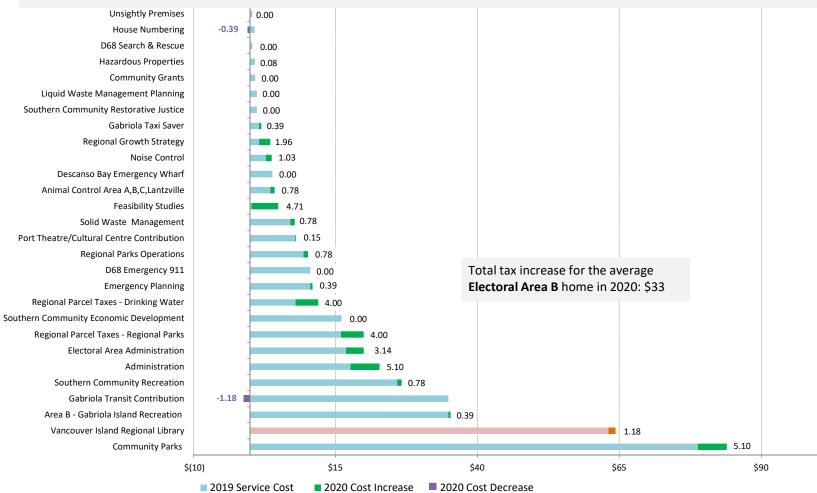
REGIONAL DISTRICT OF NANAIMO SERVICES Electoral Area A Average Home Tax Change

2020 Total Cost for the average Electoral Area A Home (\$491,430) = \$635



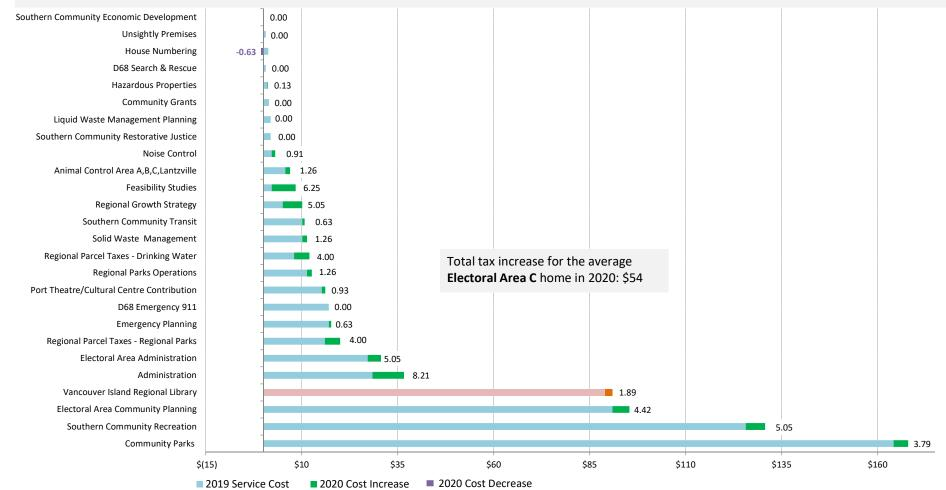
REGIONAL DISTRICT OF NANAIMO SERVICES Electoral Area B Average Home Tax Change

2020 Total Cost for the average Electoral Area B Home (\$392,160) = \$410



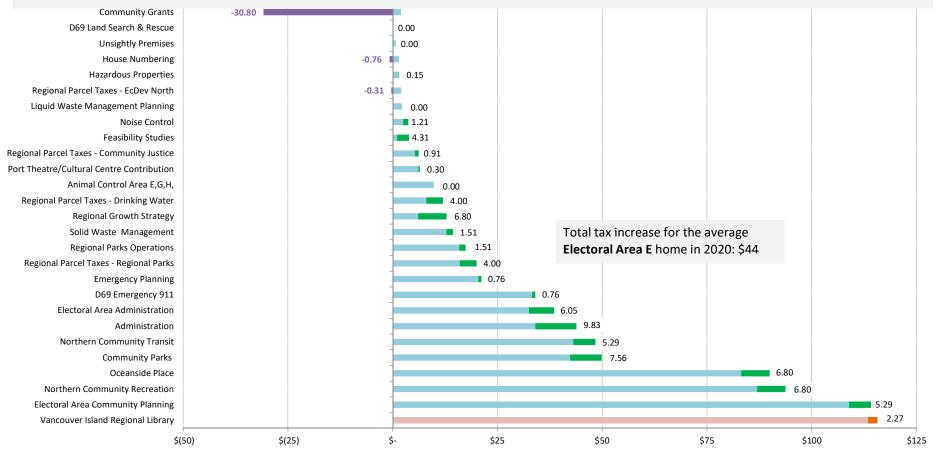
REGIONAL DISTRICT OF NANAIMO SERVICES Electoral Area C Average Home Tax Change

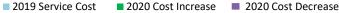
2020 Total Cost for the average **Electoral Area C Home** (\$631,326) = \$708



REGIONAL DISTRICT OF NANAIMO SERVICES Electoral Area E Average Home Tax Change

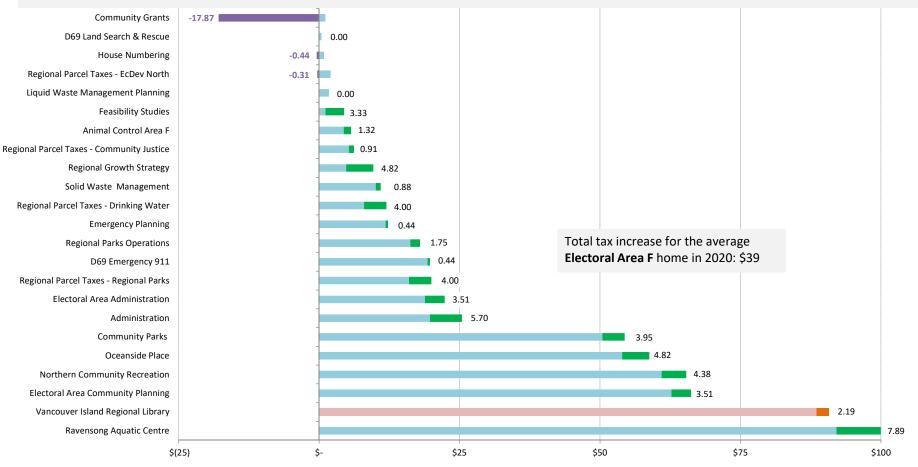
2020 Total Cost for the average **Electoral Area E Home** (\$755,770) = \$735

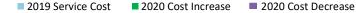




REGIONAL DISTRICT OF NANAIMO SERVICES Electoral Area F Average Home Tax Change

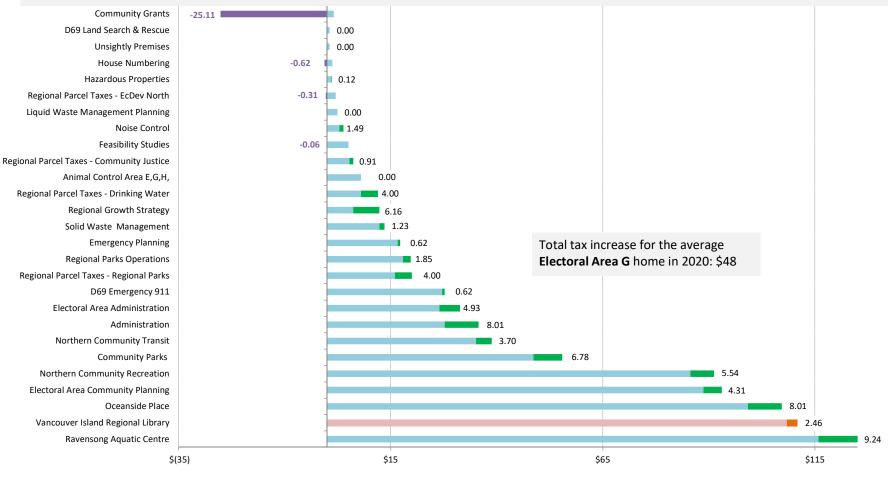
2020 Total Cost for the average **Electoral Area F Home** (\$438,460) = \$590





REGIONAL DISTRICT OF NANAIMO SERVICES Electoral Area G Average Home Tax Change

2020 Total Cost for the average Electoral Area G Home (\$616,063) = \$819



2019 Service Cost
2020 Cost Increase

ase 🛛 🔳 2020 Cost Decrease

REGIONAL DISTRICT OF NANAIMO SERVICES Electoral Area H Average Home Tax Change

2020 Total Cost for the average Electoral Area H Home (\$555,014) = \$666

